

Annual Results | June 2021





September 2021

Certain statements in this document may constitute 'forward looking statements'. Such forward looking statements reflect the company's beliefs and expectations and involve known and unknown risks, uncertainties and other important factors that could cause the actual results, performance or achievements of City Lodge Hotels Limited and its subsidiaries to be materially different from the future results, performance or achievements expressed or implied by such forward looking statements. City Lodge Hotels Limited undertakes no obligation to update publicly or release any revisions to these forward looking statements to reflect events or circumstances after the date of this document. or to reflect the occurrence of anticipated events. Past performance of City Lodge Hotels Limited cannot be relied on as a guide to future performance. Forward looking statements speak only as at the date of this document. You are cautioned not to place any undue reliance on such forward looking statements. No statement in this document is intended to be a profit forecast.

This document is being supplied to you for informational purposes only. This document is not a prospectus or an offer or

invitation or inducement to subscribe for or purchase any securities, and nothing contained herein shall form the basis of any contract or commitment whatsoever. This document does not constitute a recommendation regarding the securities of City Lodge Hotels Limited.

No representation or warranty, express or implied, is given by City Lodge Hotels Limited, its subsidiaries or any of their respective directors, prescribed officers, employees and affiliates or any other person as to the fairness, accuracy or completeness of the information (including data obtained from external sources) or opinions contained in this document, nor have they independently verified such information, and any reliance you place thereon will be at your sole risk. Without prejudice to the foregoing, no liability whatsoever for any loss howsoever arising, directly or indirectly, from any use of information contained in this document, or otherwise arising in connection therewith is accepted by any such person in relation to such information. None of the data in this document has been reviewed or reported on by the group's auditors and no guarantee or warranty as to the data's accuracy, expressed or implied, is given.



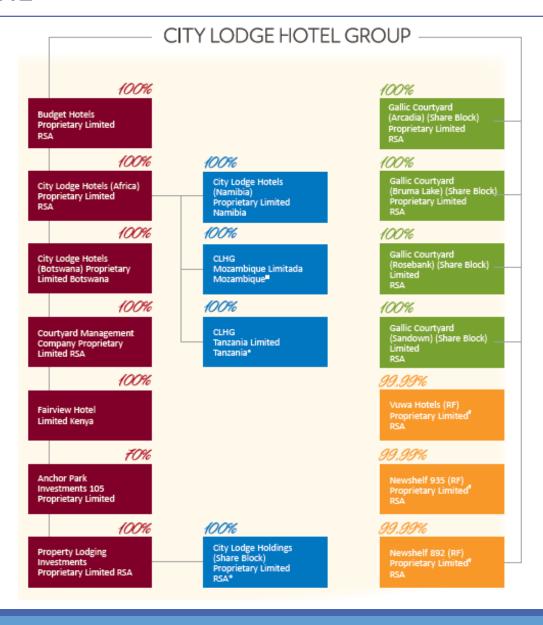
YEAR-END RESULTS

Financial Highlights	30 June 2021	30 June 2020	% change
Average group occupancies – all hotels	19%	38%	-19% points
Average SA occupancies – all hotels	21%	41%	-20% points
Average group occupancies – open hotels	26%		
Average SA occupancies – open hotels	28%		
Revenue	R508 million	R1,159 million	-56%
Group operating costs	R570 million	R736 million	-22%
EBITDA	(R138 million)	R331 million	-142%
Total impairments	R420 million	R535 million	-21%
Loss on earnings per share (EPS)*	(161 cents)	(440 cents)	-63%
Loss on headline earnings per share (HEPS)*	(91 cents)	(128 cents)	-149%
Total dividends declared per share	nil	153c	

^{*}EPS and HEPS prior year comparatives have been restated in terms of IAS 33 as a result of the rights offer in August 2020



GROUP STRUCTURE





Executive Directors:

Andrew Widegger

Dhanisha Nathoo

• Lindiwe Siddo

Chief Executive Officer

Chief Financial Officer

Chief Operating Officer

Non-executive Directors:

• Bulelani Ngcuka

Frank Kilbourn

- Stephen Enderle
- Deon Huysamer
- Sizakele Marutlulle
- Ndumi Medupe
- Stuart Morris
- Vincent Rague

Chairman

Lead Independent





OUR MANAGEMENT TEAM

Executive Committee

- Andrew Widegger (Chief Executive Officer)
- Dhanisha Nathoo (Chief Financial Officer)
- Lindiwe Siddo (Chief Operating Officer)
- Tony Balabanoff (Divisional Director: Operations)
- Zuki Jantjies (Divisional Director: Sales & Marketing)
- Marcel Kobilski (Divisional Director: Human Resources)
- Naynesh Parbhoo (Divisional Director: Financial)
- Ross Phinn (Divisional Director: Operations)
- Neda Smith (Divisional Director: Information Technology)
- Melanie van Heerden (Group Company Secretary)





GROUP HOTEL PORTFOLIO





UPPER MIDSCALE

UPSCALE





ECONOMY



Fairview Hotel

- 1 hotel
- 127 rooms

Courtyard Hotels

- 5 hotels
- 480 rooms

City Lodge Hotels

- 21 hotels
- 3600 rooms

Town Lodges

- 13 hotels
- 1591 rooms

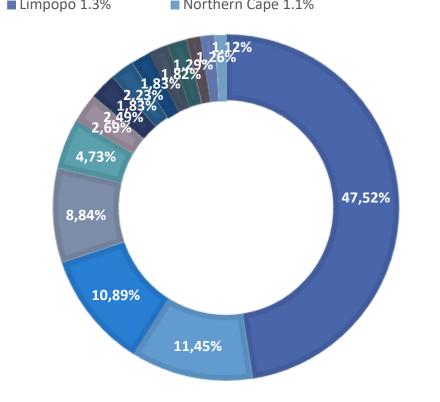
Road Lodges

- 23 hotel
- 2272 rooms

TOTAL HOTELS – 63 TOTAL ROOMS – 8070

Geographic spread of rooms

■ Gauteng 47.5%	■ Western Cape 11.4%	■ KZN 10.9%
■ Eastern Cape 8.8%	■ Kenya 4.7%	■ Free State 2.7%
■ Mpumalanga 2.5%	■ North West 2.2%	■ Tanzania 1.8%
■ Mozambique 1.8%	■ Namibia 1.8%	■ Botswana 1.3%
Limpono 1 20/	Northorn Cano 1 1%	





CAPITAL ALLOCATION

Investment to expand operations: 74,579

• Courtyard Hotel Waterfall City, South Africa 57,485

• City Lodge Hotel Maputo, Mozambique 12,497

• Sundry 4,597

Investment to maintain operations: 2,709

R'000






SOUTH AFRICAN PORTFOLIO PERFORMANCE


- Average group occupancy % decreased from 38% to 19% (open hotels occupancies 26%).
- Average room rate decreased by 13% compared to the prior year.
- Continued to maintain strict cost containment measures to reduce the cash burn of the organisation during the prolonged recovery from the Covid-19 pandemic and resurgent waves of infections and adjustments to lockdown levels
- The highly anticipated Courtyard Hotel Waterfall City opened on 1 March 2021. It received 4-star Green Building Council certification and has quickly gained popularity in the corporate, conferencing and dining markets.
- Best Available Rate (BAR) methodology was introduced in June 2021, and in conjunction with our predictive demand analysis artificial intelligence (AI) tool, has led to more sophisticated pricing methodology which in turn improves revenue yields.
- The appointment of a general manager: operations food & beverage (F&B), brings 25 years of master chef experience and the expertise to lead the group on its F&B journey and thus bringing added appeal to the offer.



























BEYOND SOUTH AFRICA PORTFOLIO PERFORMANCE

East Africa hotels had to initially suspend services temporarily:

- **Kenya** is very dependent on the international travel market and its travel restrictions have negatively affected occupancies. Currently only one out of the three hotels in Kenya is open.
- Tanzania has seen steady occupancies, albeit at low levels, as the hotel tries to establish its market share in the country. The business hospitality market is very dependent on North American and European travellers.
- On July 23rd, 2021, the group announced the proposed **disposal** of its East Africa hotel operations.
 - The disposal of Fairview Hotel Limited in Kenya, comprising three hotels, will be disposed of for an aggregate consideration of R140.9 million.
 - The disposal of CLHG Tanzania Limited in Tanzania, comprising one hotel, will be disposed of for an aggregate consideration for shares of R1 million and repayment of its shareholder loan claims of R318.2 million to City Lodge Hotels (Africa) Pty Ltd.
 - The sale is expected to complete within 22 weeks of signing date.
 - The proceeds from disposal will be used reduce debt levels, increase liquidity and support the working capital requirements of the group.




BEYOND SOUTH AFRICA PORTFOLIO PERFORMANCE

- **Botswana** continues to enjoy government business and trading patterns are very similar to South Africa, as it is also mainly reliant on guests from the country.
- Namibia has seen gentle growth in occupancies, with some impact noted as South Africa goes in and out of lockdown levels.
- Mozambique's economy has started to reawaken and with that business activity, leading to recent positive demand for accommodation. The hotel re-opened in April 2021 after having closed during lockdown in March 2020.



TOP 20 INVESTORS AS AT 29 JUNE 2021

Top20 Investors	%	Holding
Allan Gray	13,22%	80 620 768
Enderle SA (Pty) Ltd	8,91%	54 358 553
Coronation Fund Managers	6,70%	40 833 392
Public Investment Corporation	5,03%	30 660 124
Oasis Crescent Management Company	4,12%	25 143 473
Old Mutual Investment Group	3,78%	23 050 039
Bryte Insurance Company Ltd	3,70%	22 593 390
Abax Investments	3,20%	19 520 518
Somerset Capital Management	2,40%	14 634 187
New Shelf 934 (Pty) Ltd	2,32%	14 156 937
New Shelf 892 (Pty) Ltd	2,32%	14 156 571
Aberdeen Asset Management	1,73%	10 556 546
Ninety One	1,65%	10 064 977
Sentio Capital Management	1,54%	9 367 378
AG Capital	1,34%	8 160 669
New Shelf 935 (Pty) Ltd	1,16%	7 080 400
Sanlam Investment Management	1,10%	6 735 234
Scotgems PLC	0,93%	5 675 536
Dimensional Fund Advisors	0,89%	5 440 063
Longlife 18 (Pty) Ltd	0,78%	4 728 571
	66,82%	407 537 326





- Occupancies for July 2021, were 16% for the total inventory in the South African hotels following a turbulent month of civil unrest and lockdown restrictions to travel, while August saw an improvement to 24%.
- As at 9 September 2021, the group has 51 out of the 56 hotels open in South Africa and five out of seven hotels open in Rest of Africa.
- As of 31 August 2021, in excess of 12 million vaccinations had been administered. The success of the vaccination programme is integral to the recovery of the hospitality industry.
- Good progress has been made in Germany, Switzerland, Netherlands and Canada who have removed South Africa from the 'red list' as a result of intensive lobbying.
- We remain cautiously optimistic that the worst of the Covid-19 pandemic is behind us, as an encouraging portion of the South African population has been vaccinated, and very soon we can all once again embrace the freedom of travel and hospitality, and start #GettingBackToLife.